
ISI Web of Knowledge™

Journal Citation Reports*





EigenfactorTM Metrics

Article InfluenceTM Score

EigenfactorTM Score

2010 JCR Science Edition

🗘 Journal: Topological Methods in Nonlinear Analysis

Mark	Journal Title	ISSN	Total Cites	Impact Factor	5-Year Impact Factor	Immediacy Index	Citable Items	Cited Half-life	Citing Half-life	
	TOPOL METHOD NONL AN	1230-3429	683	1.490	<u>1.135</u>	0.073	41	<u>>10.0</u>	<u>>10.0</u>	
Cited Journal 100 Citing Journal 100 Source Data Journal Self Cites										

CLHORDERS BACK CHISE BORNS DODG TO THE WAY WOUNDERS BACKER DODGS

Journal Information ii

Full Journal Title: Topological Methods in Nonlinear Analysis ISO Abbrev. Title: Topol. Methods Nonlinear Anal. JCR Abbrev. Title: TOPOL METHOD NONL AN ISSN: 1230-3429

Issues/Year: 4 Language: ENGLISH Journal Country/Territory: POLAND

Publisher: JULIUSZ SCHAUDER CTR NONLINEAR STUDIES Publisher Address: UL CHOPINA 12/18, TORUN 87-100, POLAND

Journal Rank in Categories: T. DUTHAL FARME

Journal Impact Factor i

Cites in 2010 to items published in: 2009 = 17 Number of items published in: 2009 = 49

2008 = 135 2008 = 53 Sum: 152 Sum: 102

= 1.490Calculation: Cites to recent items 152

5-Year Journal Impact Factor i

Cites in $\{2010\}$ to items published in: 2009 = 17Number of items published in: 2009 = 49 2008 = 1352008 = 532007 = 26 2007 = 35 2006 = 35 2006 = 34 2005 = 22

2005 = 36 Sum: 235 Sum: 207 Calculation: Cites to recent items 235 = 1.135

Journal Self Cites ii

The tables show the contribution of the journal's self cites to its impact factor. This information is also represented in the cited journal graph.

Total Cites 68	33	Self Cites	22 (3% of 683)		
Cites to Years Used in Impact Factor Calculation	52	Self Cites to Years Used in Impact Factor Calculation	2 (1% of 152)		
Impact Factor 1.4	490	Impact Factor without Self Cites	1.471		

Journal Immediacy Index i

Cites in 2010 to items published in 2010 = 3 Number of items published in 2010 = 41

<u>Cites to current items</u> Number of current items Calculation: = 0.073

Journal Cited Half-Life i

The cited half-life for the journal is the median age of its items cited in the current JCR year. Half of the citations to the journal are to items published within the cited half-life.

Cited Half-Life: >10.0 years

Breakdown of the citations to the journal by the cumulative percent of 2010 cites to items published in the following years:

	Cited Year	2010	2009	2008	2007	2006	2005	2004	2003	2002	2001	2000-all
	# Cites from 2010	3	17	135	26	35	22	13	39	23	17	353
Î	Cumulative %	0.44	2.93	22.69	26.50	31.63	34.85	36.75	42.46	45.83	48.32	100

The cited half-life calculation finds the number of publication years from the current JCR year that account for 50% of citations received by the journal. Read help for more information on the calculation.

Cited Journal Graph i

Click here for Cited Journal data table

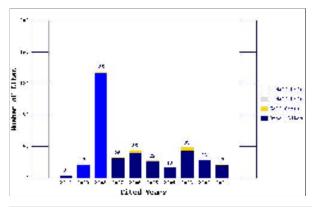
This graph shows the distribution by cited year of citations to items published in the journal TOPOL METHOD NONL AN.

Citations to the journal (per cited year)

- The white/grey division indicates the cited half-life (if < 10.0). Half of the journal's cited items were published more recently than the cited half-life.
- The top (gold) portion of each column indicates Journal Self Citations: citations to items in the journal from items in the same journal
- The bottom (blue) portion of each column indicates Non-Self Citations: citations to the journal from items in other journals.
- The two lighter columns indicate citations used to calculate the Impact Factor (always the 2nd and 3rd

1z2

2011-07-05 06:50



Journal Citing Half-Life

The citing half-life for the journal is the median age of the items the journal cited in the current JCR year. Half of the citations in the journal are to items published within the citing half-life. **Citing Half-Life: >10.0 years**

Breakdown of the citations from the journal by the cumulative percent of 2010 cites to items published in the following years:

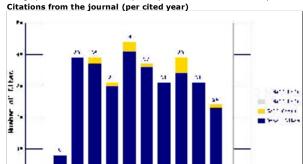
Cited Year	2010	2009	2008	2007	2006	2005	2004	2003	2002	2001	2000-all
# Cites from 2010	8	39	39	31	44	37	31	39	31	24	538
Cumulative %	0.93	5.46	9.99	13.59	18.70	23.00	26.60	31.13	34.73	37.51	100

Citing Half-Life Calculations:
The citing half-life calculation finds the number of publication years from the current JCR year that account for 50% of citations in the journal. Read help for more information on the calculation.

Citing Journal Graph ii

Click here for Citing Journal data table

This graph shows the distribution by cited year of citations from current-year items in the journal TOPOL METHOD NONL AN.



- The white/grey division indicates the citing half-life (if < 10.0). Half of the citations from the journal's current items are to items published more recently than the citing half-life.
- The top (gold) portion of each column indicates Journal Self-Citations: citations from items in the journal to items in the same journal.
- The bottom (blue) portion of each column indicates Non-Self Citations: citations from the journal to items in other journals.

Journal Source Data

	Articles	Reviews	Combined	Other items
Number in JCR year 2010 (A)	41	0	41	0
Number of references (B)	861	0	861	0.00
Ratio (B/A)	21.0	0.0	21.0	0.0

Acceptable Use Policy
Copyright © 2011 Thomson Reuters.



2z22011-07-05 06:50